

1C.

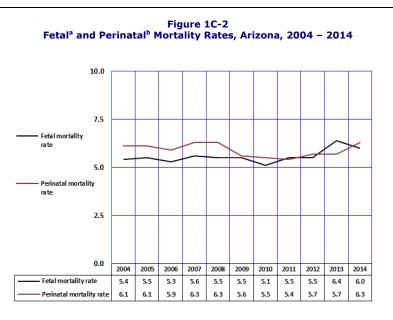
FETAL, PERINATAL, AND MATERNAL DEATHS

In Arizona, reportable fetal deaths are those after 20 completed weeks of gestation or if the fetus weighs more than 350 grams (*ARS 36-329*; *Arizona Administrative Code, R9-19-302*). In addition to spontaneous stillbirths, any induced termination of pregnancy at 20 or more weeks of gestation (or, if the gestation period is unknown, when the weight of the product of human conception is more than 350 grams) also requires the filing of a fetal death certificate.

Figure 1C-1 Trends in Fetal Deaths, Arizona, 2004-2014 1,000 □ Other Spontaneous fetal losses 750 500 250 0 2004 2005 2006 2007 2008 2009 2010 2011 2012 2013 2014 All reported* 763 781 841 855 860 717 671 714 654 775 885 Sponta neous 505 470 532 543 583 544 511 443 470 545 519 fetal losses Other 272 184 258 249 298 316 206 228 244 230 366

The number of all reported fetal deaths in Arizona (including late term abortions) in 2014 was 885, a 14.2 percent increase from 2013 (**Figure 1C-1, Table 1C-3**). In 2014, the annual number of reportable spontaneous fetal losses declined 4.8 percent from 545 in 2013 to 519, and remained lower than the recent high of 583 in 2007 (**Figure 1C-1, Table 1C-3**).

Note: All reported includes spontaneous and induced termination of pregnancy at 20 or more weeks of gestation or 350 grams or more and some stillbirths prior to 20 weeks and of any weight.



The fetal mortality rate fell 6.3 percent from 2013 to 2014 to a rate of 6.0 deaths at 20 or more weeks of gestation per 1,000 live births. The number of spontaneous fetal losses declined 5.0 percent from 2013 to 2014 to a total of 519 spontaneous fetal losses .

Perinatal mortality refers here to death of a fetus of at least 28 weeks gestational age, or of an infant less than 7 days old. The perinatal death rate per 1,000 live births has been below 6 deaths per 1,000 since 2009. The perinatal mortality rate in 2014 was 6.3, up 10.5 percent from 2013 (**Figure 1C-2, Table 1C-3**).

Early infant deaths accounted for 286 or 52.0 percent of the 551 perinatal deaths in 2014 (**Figure 1C-2**, **Table 1C-3**).

Notes: ^a Rate is the number of events per 1,000 live births and fetal deaths. ^b Infant deaths of less than 7 days and fetal deaths with gestation of 28 weeks or more, per 1,000 live births and fetal deaths.

The number of women who died from maternal causes remained unchanged from 2013 to 2014. In 2014, 9 women giving birth were reported to have died from maternal causes (**Table 1C-1**). The number of maternal deaths does not include all deaths occurring to pregnant women, but only those deaths assigned to causes related to or aggravated by pregnancy or pregnancy management.

Based on the total number of 98 maternal deaths from 2004 to 2014, women age 35 and greater had the highest proportional contribution to maternal mortality followed by women age 25 - 34, and women age 24 and younger (**Figure 1C-3**).

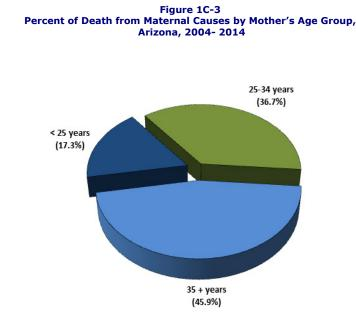
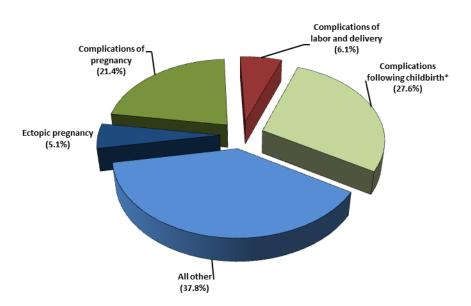


Figure 1C-4 Causes of Maternal Mortality^a, Arizona, 2004-2014

In the eleven-year period from 2004 to 2014, the major causes of maternal deaths in the State have included complications following childbirth (i.e. complications of the puerperium), complications mainly related to pregnancy, complications occurring in the course of labor and delivery, and ectopic pregnancy. All other possible causes of maternal death accounted for 38.5 percent of the maternal deaths from 2004 to 2014 (**Figure 1C-4**, **Table 1C-2**).



Notes: ^a Based on the total number of maternal deaths from 2003 to 2013; * Complications of the puerperium.

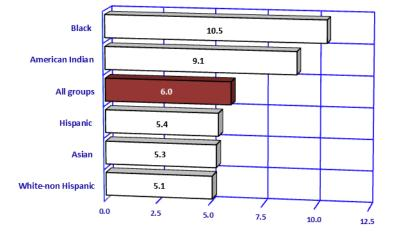


Figure 1C-5 Fetal Mortality Rates^a by Race/Ethnicity, Arizona, 2014

Fetal mortality rates vary by the race/ethnicity of the mother (**Figure 1C-5**). The fetal mortality rate for Black or African American women was 10.5 per 1,000 live births plus fetal deaths, the highest rate among the racial/ethnic groups. The fetal mortality rate was equally high for American Indian women (9.1), while the rates of Hispanic or Latino (5.4), Asian (5.3) and White non-Hispanic women (5.1) were below the state average.

Note: ^a Rate is the number of fetal deaths per 1,000 live births and fetal deaths.

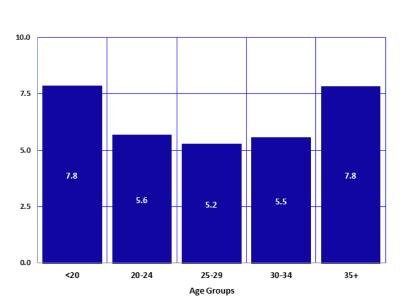


Figure 1C-6 Fetal Mortality Rates^a by Mother's Age Group, Arizona, 2014

Fetal mortality rates also vary by maternal age (**Figure 1C-6**). In 2014, fetal mortality rates were lowest for women aged 25-29 years and highest for women aged less than 20 years and those aged 35 years and older. The fetal mortality rate for mothers aged 35 and older, although high, dropped by 3.2 percent from 2013.

Note: ^a Rate is the number of fetal deaths per 1,000 live births and fetal deaths.